





Durable, Rigid, Click-Fit Luxury Vinyl | By Verona

ClickLux combines next generation technology with the latest design trends to offer a stylish and versatile collection of rigid SPC flooring that's suitable for a wide range of projects.

You will find everything you need to know about ClickLux on the following pages, from design inspiration to technical specifications and installation advice.

Welcome to the future of flooring.





Contents

- **4.** What is ClickLux?
- 6. Wood Effect Herringbone
- 12. Wood Effect Planks
- 22. Stone Effect Tiles
- 30. Installation Advice & Aftercare
- 32. Ideas & Notes
- 34. Index





Water Resistant



Easy to Install



Dust Free



Warm Underfoot



Anti-Bacterial



Sound Insulation



Low Maintenance



Eco-Friendly



PHTHAI ATE Free



Integrated Underlay

What is ClickLux?


ClickLux is a collection of premium SPC planks & tiles reminiscent of natural wood and stone but with several added benefits. The wood effects come in an elongated 177.8 x 1219.2mm traditional plank size & smaller 126×630 mm format to create herringbone patterned floors, whilst the stone effect and patterned tile-style designs come in a classic 305×610 mm size.

Manufactured using state of the art technology, SPC (Stone Polymer Composite) is the next generation of Luxury Vinyl Tiles, combining limestone and stabilisers to create a very durable core. SPC is hardwearing, waterproof and more rigid than traditional LVT, making it suitable for domestic and commercial projects.

ClickLux features an easy to install locking system without the need for messy adhesives and you don't even have to worry about purchasing separate underlay as there's a 1mm foam underlay already built in to each plank, making any room instantly warm and cosy and speeding up the installation process. For added warmth the ClickLux collection can also be used with piped water underfloor heating*.

ClickLux comes with up to 30 years domestic warranty and up to 10 years commercial warranty**, so you can be confident your new flooring will look good for years to come.





^{*}See installation advice on pages 38-39 for further information and technical specification

^{**}See product pages for individual warranty information

Next Generation SPC Layers

PROTECTIVE WEAR LAYERS

These layers protect against sun damage, spills and scratches as well as giving the plank or tile a realistic texture. These can differ slightly depending on the product design.

COLOUR FILMS

Printed in high definition to give a realistic and authentic look

SPC CORE

The Stone Polymer Composite core is durable, waterproof and rigid and has click-fit edging for easy installation

UNDERLAY

Integrated 1mm IXPE foam provides heat and sound insulation ____



Burnham Golden Oak Herringbone

The warm brown tones of Burnham exude luxury. It works well with neutral schemes and cottage style muted tones for a natural rustic look.

Code L10050

Type Water Resistant SPC

Installation 5Gi

Plank size 126 x 630mm

Thickness 4mm + 1mm underlay

Pack size 2.22m²

Pieces per pack 28

Suitability 0.3mm wear layer Heavy Domestic / Light Commercial (Class 23/31)

Wear warranty





Rydal Natural Oak Herringbone

Featuring a stripped back, classic natural oak shade, Rydal is the perfect floor for adding interest in minimalist and modern style interiors.

Code L10051

Type Water Resistant SPC

Installation 5Gi

Plank size 126 x 630mm

Thickness 4mm + 1mm underlay

Pack size 2.22m²

Pieces per pack 28

Suitability 0.3mm wear layer Heavy Domestic / Light Commercial (Class 23/31)

Wear warranty

Selwood Light Oak Herringbone

Effortlessly create Scandichic decor with Selwood, a light toned wood effect tile that works well with a pared back scheme full of warm whites, natural materials and black accents.

Code L10052

Type Water Resistant SPC

Installation 5Gi

Plank size 126 x 630mm

Thickness 4mm + 1mm underlay

Pack size 2.22m²

Pieces per pack 28

Suitability 0.3mm wear layer Heavy Domestic / Light Commercial (Class 23/31)

Wear warranty





Ashdown Limed Oak Herringbone

With a shade that sits perfectly between cool light grey and warm washed oak, Ashdown provides the perfect neutral back drop for all interior decor, but in a premium herringbone pattern.

Code L10053

Type Water Resistant SPC

Installation 5Gi

Plank size 126 x 630mm

Thickness 4mm + 1mm underlay

Pack size 2.22m²

Pieces per pack 28

Suitability 0.3mm wear layer Heavy Domestic / Light Commercial (Class 23/31)

Wear warranty

Wyre Silver Oak Herringbone

In a classic silver grey shade, Wyre is a sophisticated yet versatile option that works well with both cooler and warm toned colour schemes.

Code L10054

Type Water Resistant SPC

Installation 5Gi

Plank size 126 x 630mm

Thickness 4mm + 1mm underlay

Pack size 2.22m²

Pieces per pack 28

Suitability 0.3mm wear layer Heavy Domestic / Light Commercial (Class 23/31)

Wear warranty





Haldon Antique Oak Herringbone

A mix of medium brown tones with a hint of grey, Haldon features a striking realistic wood effect design that's perfect for bringing harmony to your room decor.

Code L10055

Type Water Resistant SPC

Installation 5Gi

Plank size 126 x 630mm

Thickness 4mm + 1mm underlay

Pack size 2.22m²

Pieces per pack 28

Suitability 0.3mm wear layer Heavy Domestic / Light Commercial (Class 23/31)

Wear warranty

Silver Birch

The soft grey shade and simple design of Silver Birch will complement a wide range of rooms, whilst the click-fit system and integrated underlay makes installation child's play.

Code L10007

Type Water Resistant SPC

Installation I4F

Plank size 177.8 x 1219.2mm

Thickness 4mm + 1mm underlay

Pack size 2.167m²

Pieces per pack 10

Suitability 0.3mm wear layer Heavy Domestic / Light Commercial (Class 23/31)

Wear warranty





Black Elm

This striking dark wood grain finish will create a sophisticated feel in any room, whilst also being waterproof and durable.

Code L10002

Type Water Resistant SPC

Installation I4F

Plank size 177.8 x 1219.2mm

Thickness 4mm + 1mm underlay

Pack size 2.167m²

Pieces per pack 10

Suitability 0.3mm wear layer Heavy Domestic / Light Commercial (Class 23/31)

Wear warranty

Weathered Ash

Bridging the gap between cool grey and warmer natural wood shades, Weathered Ash will complement a variety of interior colour schemes.

Code L10003

Type Water Resistant SPC

Installation I4F

Plank size 177.8 x 1219.2mm

Thickness 4mm + 1mm underlay

Pack size 2.167m²

Pieces per pack 10

Suitability 0.3mm wear layer Heavy Domestic / Light Commercial (Class 23/31)

Wear warranty





Limed Oak

The palest of all the ClickLux designs, Limed Oak has a soft neutral feel that will bring a sense of light and calm to any room.

Code L10010

Type Water Resistant SPC

Installation I4F

Plank size 177.8 x 1219.2mm

Thickness 4mm + 1mm underlay

Pack size 2.167m²

Pieces per pack 10

Suitability 0.3mm wear layer Heavy Domestic / Light Commercial (Class 23/31)

Wear warranty

Light Oak

This classic Light Oak shade is contemporary yet timeless. Use throughout the home as a durable alternative to natural wood flooring that's warm underfoot.

Code L10005

Type Water Resistant SPC

Installation I4F

Plank size 177.8 x 1219.2mm

Thickness 4mm + 1mm underlay

Pack size 2.167m²

Pieces per pack 10

Suitability 0.3mm wear layer Heavy Domestic / Light Commercial (Class 23/31)

Wear warranty





Warm Maple

Featuring very subtle cross-cut saw marks, Warm Maple gives the look and feel of real wood but in a waterproof finish that's ideal for bathrooms.

Code L10008

Type Water Resistant SPC

Installation I4F

Plank size 177.8 x 1219.2mm

Thickness 4mm + 1mm underlay

Pack size 2.167m²

Pieces per pack 10

Suitability 0.3mm wear layer Heavy Domestic / Light Commercial (Class 23/31)

Wear warranty

Antique Cedar

This traditional timber effect design features subtle knot and wood grain details. It's ideal for creating seamless flooring from one room to the next throughout the home.

Code L10009

Type Water Resistant SPC

Installation I4F

Plank size 177.8 x 1219.2mm

Thickness 4mm + 1mm underlay

Pack size 2.167m²

Pieces per pack 10

Suitability 0.3mm wear layer Heavy Domestic / Light Commercial (Class 23/31)

Wear warranty





Rustic Willow

Perfect for period properties, this is the most rustic of the ClickLux designs. It offers realistic shading variations, wood grain details and a lightly distressed appearance, but unlike real wood it's completely waterproof.

Code L10006

Type Water Resistant SPC

Installation I4F

Plank size 177.8 x 1219.2mm

Thickness 4mm + 1mm underlay

Pack size 2.167m²

Pieces per pack 10

Suitability 0.3mm wear layer Heavy Domestic / Light Commercial (Class 23/31)

Wear warranty

Golden Beech

Featuring a Golden Beech colour with subtle shade variations and wood grain detailing, this design will give any room a warm and cosy feel.

Code L10001

Type Water Resistant SPC

Installation I4F

Plank size 177.8 x 1219.2mm

Thickness 4mm + 1mm underlay

Pack size 2.167m²

Pieces per pack 10

Suitability 0.3mm wear layer Heavy Domestic / Light Commercial (Class 23/31)

Wear warranty





Rich Walnut

Deep and sophisticated, Rich Walnut is a timeless classic. Its low maintenance and sound insulating properties make it the perfect choice for busy areas such as hallways.

Code L10004

Type Water Resistant SPC

Installation I4F

Plank size 177.8 x 1219.2mm

Thickness 4mm + 1mm underlay

Pack size 2.167m²

Pieces per pack 10

Suitability 0.3mm wear layer Heavy Domestic / Light Commercial (Class 23/31)

Wear warranty

Axia Concrete Anthracite

Perfect for modern interiors, Axia features subtle flecks of terrazzo stone-like pieces that give a nod to the industrial trend in a tonal Anthracite shade.

Code L10017

Type Water Resistant SPC

Installation Uniclic

Plank size 305 x 610mm

Thickness 5mm + 1mm underlay


Pack size 1.86m²

Pieces per pack 10

Suitability 0.56mm wear layer General Commercial (Class 33/42)

Wear warranty





Axia Concrete Grey

Create a lived in feel with the weathered concrete effect of Axia Concrete Grey in a durable and hard wearing finish that's perfect for entrances and hallways.

Code L10016

Type Water Resistant SPC

Installation Uniclic

Plank size 305 x 610mm

Thickness 5mm + 1mm underlay

Pack size 1.86m²

Pieces per pack 10

Suitability 0.56mm wear layer General Commercial (Class 33/42)

Wear warranty

Chamonix Marble Beige

Create a cosy ambience in any room with the warming shade of Chamonix Marble Beige. Coordinate with natural textures for a rustic feel that's easy to maintain.

Code L10018

Type Water Resistant SPC

Installation Uniclic

Plank size 305 x 610mm

Thickness 5mm + 1mm underlay

Pack size 1.86m²

Pieces per pack 10

Suitability 0.56mm wear layer General Commercial (Class 33/42)

Wear warranty





Castello Marble White

Perfect for modern spaces, Castello Marble White offers a sleek and contemporary look with realistic veining detail. Unlike real marble, it doesn't require sealing and will look immaculate for years to come.

Code L10013

Type Water Resistant SPC

Installation Uniclic

Plank size 305 x 610mm

Thickness 5mm + 1mm underlay

Pack size 1.86m²

Pieces per pack 10

Suitability 0.56mm wear layer General Commercial (Class 33/42)

Wear warranty

Bowfell Stone Grey

Contemporary and sophisticated, Bowfell Stone Grey is a timeless classic. Extend the design seamlessly throughout the home for a flawless look that's also warm underfoot.

Code L10021

Type Water Resistant SPC

Installation Uniclic

Plank size 305 x 610mm

Thickness 5mm + 1mm underlay

Pack size 1.86m²

Pieces per pack 10

Suitability 0.56mm wear layer General Commercial (Class 33/42)

Wear warranty





Rodellar Stone Silver

The warm silver shade and natural stone design of Rodellar will complement a variety of rooms throughout the home, whilst the click-fit system makes installation a breeze.

Code L10024

Type Water Resistant SPC

Installation Uniclic

Plank size 305 x 610mm

Thickness 5mm + 1mm underlay

Pack size 1.86m²

Pieces per pack 10

Suitability 0.56mm wear layer General Commercial (Class 33/42)

Wear warranty

Pinnacle Concrete Anthracite

The striking deep Anthracite shade and weathered concrete effect finish will create a modern feel in any room, whilst also being splash-proof and practical.

Code L10015

Type Water Resistant SPC

Installation Uniclic

Plank size 305 x 610mm

Thickness 5mm + 1mm underlay

Pack size 1.86m²

Pieces per pack 10

Suitability 0.56mm wear layer General Commercial (Class 33/42)

Wear warranty





Pinnacle Concrete Grey

Featuring a distressed textured pattern with subtle tonal shading, Pinnacle Concrete Grey gives the look of a raw natural material but in a waterproof finish that's perfect for bathrooms.

Code L10014

Type Water Resistant SPC

Installation Uniclic

Plank size 305 x 610mm

Thickness 5mm + 1mm underlay

Pack size 1.86m²

Pieces per pack 10

Suitability 0.56mm wear layer General Commercial (Class 33/42)

Wear warranty

You will need:



Tape Measure



Utility Knife



T-Square





Rubber Mallet

Tapping Block



Wedges*

Pull Bar

You may also need:







Hole Saw PVA Glue

Silicone Caulk







Skirting Scotia Trin Boards Moulding

*See installation guides for size details

How much ClickLux do I need?

Follow these simple steps to calculate how many packs of ClickLux you will need for your project.

- Measure the length and width of the room in metres and multiply the two values together. This will give you the square metre coverage. For irregular shaped rooms, try breaking the area into smaller rectangles. Calculate the area of each rectangle then add the values together.
- 2. We recommend adding an additional 10% to the total area to allow for cuts and wastage during the installation process. To calculate this, simply multiply the total square metre coverage by 1.1.
- 3. Check the product pages in this brochure to find out how many square metres each pack of your chosen ClickLux covers. Divide your total from step 2 by the pack coverage to calculate how many boxes of ClickLux you will need. Always round this number up.

Important information

Before installing ClickLux, acclimatise the pieces to room temperature. We recommend placing the boxed product flat on the floor in the desired room 48 hours prior to installation at a temperature between 18 - 30°C.

Do not place the boxes directly onto concrete flooring. If you have a concrete floor you must raise the boxes up slightly away from this. Always lay boxes flat to avoid damage to the locking profiles.

ClickLux should be installed in accordance with British Standard BS 8203:2017.

Before you begin, ensure that the sub-floor is dry, clean, smooth, level and free from dust and debris.

Sweep and/or vacuum the area and remove all obstructions such as furniture, doorplates and skirting boards where possible.

If you are installing ClickLux in a kitchen or bathroom, ensure any fixed

cabinets have already been installed as ClickLux cannot be installed underneath these.

To ensure your ClickLux floor looks its best, select boxes with the same batch and production date and mix pieces from multiple packages to achieve a natural shading blend. Be sure to inspect each piece for colour, shade, surface texture and possible damages prior to fixing.

DO NOT install pieces with damages or defects.

Aftercare

ClickLux SPC flooring is easy to maintain. Simply remove dust and loose debris by sweeping with a soft brush or vacuuming using a nozzle suitable for vinyl floors.

Although the product is water resistant, we recommend that you mop up any spills straight away. Any stains can be removed using a well wrung out mop or damp cloth with warm water and a suitable vinyl floor cleaner, making sure to rinse and dry the floor.

Never use abrasive scourers or incorrect acidic or alkaline cleaners that are not suitable for vinyl floors.

Protect your floors by installing doormats at the entrances to your home. Metal abrasion can scratch or discolour your flooring. Chairs and furniture should be fitted with protective furniture pads.

Installation guides

Scan the QR codes below with your smartphone camera to instantly view and download our full installation quides, or visit www.clicklux.co.uk.



Herringbone




Wood Effect Planks



Stone Effect Tiles





otes	

Index



Antique Cedar Page 26



Black Elm Page 21



Golden Beech Page 28



Light Oak Page 24



Limed Oak Page 25



Rich Walnut Page 29



Rustic Willow Page 27



Silver Birch Page 20



Warm Maple Page 25



Weathered Ash Page 22



Axia Concrete Anthracite Page 30



Axia Concrete Grey Page 31



Bowfell Stone Grey Page 34



Castello Marble White Page 33



Chamonix Marble Beige Page 32



Pinnacle Concrete Anthracite Pinnacle Concrete Grey Page 36



Page 37



Rodellar Stone Silver Page 35



Ashdown Limed Oak Herringbone Page 17




Burnham Golden Oak Herringbone Page 14



Haldon Antique Oak Herringbone Page 19



Rydal Natural Oak Herringbone Page 15



Selwood Light Oak Herringbone Page 16



Wyre Silver Oak Herringbone Page 18



Please note that product images are shown for indicative purposes only and colour reproduction throughout this catalogue is as accurate as printing techniques allow. We recommend you visit your local retailer to view a sample of the product before purchasing. Please contact us to find your nearest retailer. Although we endeavour to communicate any changes as soon as possible, we reserve the right to amend or withdraw products contained within this catalogue at any time without prior notice. As variations in colour, shading and texture may occur between different batches of SPC, we recommend you purchase sufficient packs in one go to complete a project. Please ensure a satisfactory blend of shades can be achieved BEFORE fixing as claims relating to variations that were apparent before fixing will not be accepted once the product has been installed.

Please refer to our Terms & Conditions of Sale for further details.

www.clicklux.co.uk

Lumina, Park Approach, Thorpe Park, Leeds, LS15 8GB | 0113 244 4984 | www.veronagroup.co.uk | sales@veronagroup.co.uk